Original Article

Pakistan Journal of Medical Sciences: A bibliometric assessment 2001-2010

Zameer Hussain Baladi¹, Loung V. Umedani²

ABSTRACT

Objective: The aim of this study was to measure the growth of scientific research, authors' productivity, affiliation with the institute and geographic locations published in the Pakistan Journal of Medical Sciences during the period of 2001 - 2010.

Methods: This numerical analysis was conducted during mid-August 2016 to mid-October, 2016. The data for the study was downloaded from websites of e-journal of Pakistan Journal of Medical Sciences (PJMS) and Pak Medi-Net Com.

Results: A total number of 1199 articled were covered by PJMS in 10 volumes and 40 issues with contribution of 3798 (3%) authors during 2001 - 2010. The average number of papers per issue is 30%. A gender wise contribution of males was higher 3050 (80%) than the females 748 (20%). A majority of articles were multi-authored 1052 (87%) as opposed to single author contribution 147 (13%). All 1199 articles were covered under four major disciplines i.e Basic medical sciences, medicine & allied, surgery & allied and radiological sciences and 39 sub-specialties according to medical subject headings (MeSH). It observed that 467 (39%) articles were published in Pakistan and 732 (61%) articles produced by other 32 countries. The Karachi city of Pakistan has produced 199 (16%) articles as highest as its national level and followed by Tehran (Iran) 77 (6%) as followed internationally.

Conclusion: This study reveals that the participation of 32 countries in the PJMS publications proves it to be an internationally circulated journal to support research with the constant approach of publishing articles to each volume in basic medical sciences, biomedical, clinical and public health sciences.

KEYWORDS: Pakistan journal of medical science, Pakistan health research council, Bibliometrics, Electronic libraries.

Abbreviations:

DOAJ: Directory of Open Access Journals.

HEC: Higher Education Commission (Pakistan).

MeSH: Medical Subject Headings.

SCIE: Science Citation Index Expanded.

IMEMR: Index Medicus Eastern Mediterranean Region.

PJMS: Pakistan Journal of Medical Sciences.

PMDC: Pakistan Medical & Dental Council.

doi: https://doi.org/10.12669/pjms.333.13258

How to cite this:

Baladi ZH, Umedani LV. Pakistan Journal of Medical Sciences: A bibliometric assessment 2001-2010. Pak J Med Sci. 2017;33(3):714-719. doi: https://doi.org/10.12669/pjms.333.13258

This is an Open Access article distributed under the terms of the Creative Commons Attribution License (http://creativecommons.org/licenses/by/3.0), which permits unrestricted use, distribution, and reproduction in any medium, provided the original work is properly cited.

Correspondence:

Zameer Hussain Baladi, DPA. MLIS. M.Phil.

zameer.baladi@gmail.com

Lecturer - Cum - Librarian,

King Saud Bin Abdulaziz University for Health Sciences,

College of Applied Medical Sciences, Rivadh, Kingdom of Saudi Arabia. E-mail: baladiz@ksau-hs.edu.sa

Received for Publication: January 17, 2017 Revision Received: April 19, 2017 Corrected and Edited: April 22, 2017 Final Revision Accepted: April 26, 2017

INTRODUCTION

Information science is concerned with the collection of information for storage to classify into multidiscipline and retrieval. Bibliometric is a branch of information science, it identifies the numerical places of research productivity, and it quantifies to evaluate the publication and pattern of authorship. The bibliometric study is widely used for mapping of scientific research growth,

authorship pattern, research collaboration, author's productivity in any discipline of knowledge. It is mainly the best instrument in social science research for systematic analysis of publication output of any subject.¹ Ibrahim M, Jan SU analyzed the publications of original articles in the Journal of Pakistan Medical Association from 2009 – 2013, they stated that a total number of 913 original articles were found in regular issues of the JPMA. The number of articles increased steadily from 148 to 214 respectively from 2009 to 2013. Three author contributions ranked the highest with 206 articles; 481 authors were geographically affiliated to Province of Sindh, Pakistan.²

Quinn N. et al. provided a historical perspective of publications in the discipline of pediatric, they say that Pediatrics as a specialized field of medicine only developed in the mid- 19th century. Archives of Pediatrics was the first pediatric journal and was established in 1884. Since then the number of publications on the subject of pediatric has dramatically expanded. There are now 191 journals solely dedicated to the specialty of pediatrics and published 497,240 articles during 1945 to 2010 among in these journals.3 Journals play an important role in the scholarly communication of different domain from very past by containing the original thought contents, ideas, views, research works and findings of researchers, scholars and academicians. Citation data can be used in many ways for a variety of purposes. In a competitive environment, it is important for an institution to show how performance supports its mission.4 Mergio JM, and Nunez A, reported that a bibliometric study was conducted under the title of Influential journals in health research: a bibliometric study; to identify the leading journals over the last 25 years (1990-2014) on Public Health, Environmental and Occupational Health, Health Management and Economics, Health Promotion and Health Behavior, Epidemiology, Health Policy and Services, Medicine, Health Informatics, Engineering and Technology, and Primary Care. The results indicate a wide dispersion between categories being the American Journal of Epidemiology, Environmental Health Perspectives, American Journal of Public Health, and Social Science & Medicine, the journals that have received the highest number of citations over the last 25 years.⁵ Bibliometric studies have been conducted on journals related mainly to scientific fields and are based principally on various metadata elements such as author, title, subject, citations and so forth. This type of analysis provides useful indicators of

trends, scientific productivity, emphasis on research in various fields, and researcher preferences for publication. Typically, bibliometrics consider organization, classification, and quantitative evaluation of publication patterns as well as provide an analysis of macro-communication.⁶ Authorship studies describe author characteristics and authorship of articles and degree of collaboration of a specific group of authors.⁷

In the present era of information explosion, research in science and technology is rapidly progressing not only in the area of pure sciences domain but also in applied sciences. Scientists are increasingly working in collaboration in order to gain their expertise in areas of their specialization. Today research has become interdisciplinary and scientists in one area have to collaborate with scientists in other areas in order to fulfill the goals of research as per objectives. They realize the necessity of collaboration in research to make it useful for human welfare.⁸

The Pakistan Journal of Medical Sciences is a bimonthly, peer-reviewed journal for medical & allied medical community. It accepts original research, review articles, case reports, guest editorials, short communications, drug trials and letters to editors. It is recognized by the Higher Education Commission (HEC), Government of Pakistan. It is indexed and abstracted in Science Citation Index Expanded (SCIE) by Thompson/ISI USA, Web of Science, Embase/Excerpta Medica Netherlands, WHO IMEMR Current Contents, Index Copernicus Poland, SCOPUS, INIS Database, CAB Abstract and Global Health UK, Pakistan Science Abstract, Registered with International Serials Data System of France, approved by the Pakistan Medical & Dental Council, Islamabad and covered by Pakmedinet, Open-J gate India, DOAJ and emrmedex.com.9 Currently it is also covered by PubMed Central since January 2013.

METHODS

This is retrospective study, the objectives were set to explore for study 1) the growth of publication in all volumes & issues; 2) evaluate the contribution of authors in publications with gender wise distribution of the first author; 3) investigate the classification of published articles by medical specialties; 4) categorize the pattern of authorship; 5) identify the most contributed cities of Pakistan; and 6) the geographic affiliation of authors. For answering the above objectives, the data of original articles, review articles and case reports published

Table-I: Distribution of articles	Year.	Volume & Issue-Wise	e from 2001 – 2010

Year	Vol:	Issues I	Issues II	Issues III	Issues IV	Total articles with %	Average articles per issue	Annual Growth Rate
2001	17	7	10	8	13	38	9.5	
2002	18	9	14	14	13	50	12.5	31.5%
2003	19	11	16	15	15	57	14.25	14 %
2004	20	16	17	19	22	74	18.5	29.8%
2005	21	21	23	26	26	96	24	29.7%
2006	22	21	28	30	33	112	28	16.6%
2007	23	36	37	37	69	179	44.75	59.8%
2008	24	39	67	33	49	188	47	5%
2009	25	32	68	35	64	199	49.75	5.8%
2010	26	49	51	49	57	206	51.5	3.5%
Articles published in	241 n all issues	331	266	361	1199	119.9		

Table-II: Authors contribution with gender specification in PJMS from 2001 – 2010.

Table	-11. / Yuti	iors corr	iiibuiio.	ii witii g	gender a	pecific	ation in	1 11115 11	0111 2001	- 2010.	
Total Articles in PJMS 2001 – 2010	2001	2002	2003	2004	2005	2006	2007	2008	2009	2010	Authors per article %
	38	50	57	74	96	112	179	156	231	206	1199
Total Authors	101	132	189	223	305	312	553	604	717	662	3798 (3.16%)
Total Male Authors	78	92	150	185	67	268	436	493	568	509	3050 (80.30%)
Total Female Author	23	40	39	38	13	44	117	126	149	153	748 (19.69%)
Male as First Author	29	33	45	60	20	100	145	166	148	161	981 (81.81%)
Female as First Author	9	17	12	14	6	12	34	23	37	45	218 (18.18%)

in PJMS during the year 2001 to 2010, was collected & downloaded for statistical analysis in MS Office (Excel 2010) in the library of College of Applied Medical Sciences, King Saud bin Abdulaziz University for Health Sciences Riyadh, Kingdome of Saudi Arabia throughout the period of mid-August 2016 to mid-January 2017 from websites of the respective e-journal of Pakistan Journal of Medical Sciences (PJMS) http://www.pjms.com.pk/index.php/pjms and from Pak Medi-Net http://www.pakmedinet.com/ for a participatory research work for the references related to medical research and biostatistics.

RESULTS

The PJMS published a total of 1199 papers in forty issues during the years 2001-2010 and 29.9% articles published per issue. During the period, the volumes increased progressively from 17 to 26 and there was also progressive year wise increased in the number of publications from 2001 to 2010 (Table-I). The annual growth rate of publication was max. 59.8% in 2007 and min. 3.5% in 2010.

The contribution of authors for the 1199 articles published in PMJS during 2001–2010 was analyzed. The total number of authors who contributed to

articles was 3798. The average number of authors per article was found 3.20. It also revealed that 3050 (80.3%) of the authors were male and 748 (19.6%) were females for the 1199 articles (Table-II). The males as the first author were 981 (81.8%) versus 218 (18.1%) females (Fig.1).

Table-III shows a breakdown of the subjects. It is revealed that a total of 39 sub-specialties were covered by PJMS in 2001 – 2010.

Fig.3 shows that PMJS published 1199 articles in forty issues during 2001 - 2010, among these articles 147 (12.2%) articles were written solos; and 1052 (87.7%) articles were written by multi authors. A

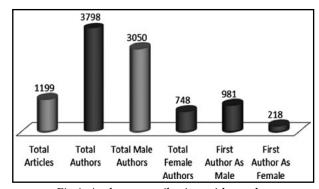


Fig.1: Authors contribution with gender specification in PJMS from 2001-2010.

Table-III: Classification of published articles by medical specialties in PJMS from 2001-2010.

S.	Classification of	Article	%
No.	by medical	Published	
	specialties Published		
1	Community Medicine	94	7.84%
2	Oncology	87	7.26%
3	General Medicine	78	6.51%
4	Psychiatry	84	7.01%
5	Hematology	63	5.25%
6	Surgery	61	5.09%
7	Endocrinology	59	4.92%
8	Immunology	57	4.75%
9	Cardiology	53	4.42%
10	Pediatrics	44	3.67%
11	Urology	42	3.50%
12	Gynecology	35	2.92%
13	Infectious Diseases	33	2.75%
14	Obstetrics	33	2.75%
15	Pulmonology	32	2.67%
16	Orthopedics	31	2.59%
17	General Medicine	30	2.50%
18	Hepatology	30	2.50%
19	Dermatology	27	2.25%
20	Neurology	27	2.25%
21	Clinical laboratory science	23	1.92%
22	Medical Education	22	1.83%
23	Gastroenterology	21	1.75%
24	Bacteriology	20	1.67%
25	Pharmacology	19	1.58%
26	Radiology	17	1.42%
27	Otorhinolaryngology	12	1.00%
28	Ophthalmology	10	0.83%
29	Epidemiology	7	0.58%
30	Anesthesia	6	0.50%
31	Emergency Medicine	6	0.50%
32	Anatomy	5	0.42%
33	Biochemistry	5	0.42%
34	Nursing	5	0.42%
35	Toxicology	5	0.42%
36	Nutrition	4	0.33%
37	Occupational Medicine	4	0.33%
38	Hospital Management	3	0.25%
39	Microbiology	3	0.25%
40	Medical Jurisprudence	2	0.17%
		1199	

breakdown of the authorship pattern indicated in Table-IV.

Table-V shows that 732 (61.05) articles related to thirty-two geographic locations of authors, Islamic Republic of Iran contributes with 355 (29.61) articles in publication of PJMS 2001 - 2010, Turkey 85 (7.09),

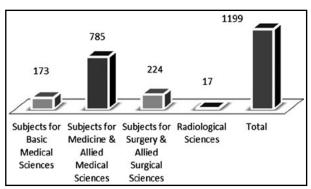


Fig.2: Classification of published articles by the major medical specialties in PJMS from 2001-2010.

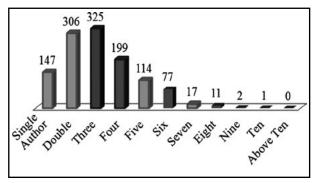


Fig.3: Authorship Pattern in PJMS from 2001-2010.

Nigeria 61 (5.09), Kingdome of Saudi Arabia 57 (4.75), Jordan 33 (2.75), Bangladesh 27 (2.25), India 24 (2.00), United Kingdome 12 (1.00), Malaysia 9 (0.09), Iraq & United Arab Emirates 8(0.67), Kuwait & Palestine 7 (0.58), Oman 5 (0.42), Canada 4 (0.33), Nepal, Poland, South Korea, Thailand & Tunisia produced 3 (0.25), Ireland, South Africa & United States of America 2 (0.17), Afghanistan, Bahrein, Cameroon, China, Greece, Russia, Spain, Sudan & West Indies contributed with 1 (0.08) articles from 1199 articles.

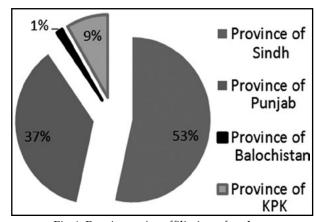


Fig.4: Province wise affiliation of authors in PJMS from 2001-2010.

Table-IV: Author ship pattern in all issues in PJMS 2001 – 2010.

Authorship	All	No of articles									
Pattern	Issues	written by									
	2001	2002	2003	2004	2005	2006	2007	2008	2009	2010	Authors
Single Author	7	10	10	17	12	24	25	13	13	16	147 (12.2%)
Two Authors	13	14	9	17	29	28	49	60	33	54	306 (25.5%)
Three Authors	9	17	13	12	18	30	42	53	61	70	325 (27.1%)
Four Authors	5	6	10	17	16	21	34	25	40	25	199 (16.6%)
Five Authors	3	1	8	4	11	4	14	19	26	24	114 (9.5%)
Six Authors	1	1	7	2	8	2	10	13	20	13	77 (6.4%)
Seven Authors	0	0	0	4	2	1	3	2	3	2	17 (1.4%)
Eight Authors	0	1	0	1	0	1	1	2	3	2	11 (0.9%)
Nine Authors	0	0	0	0	0	0	1	1	0	0	2 (0.17%)
Ten Authors	0	0	0	0	0	1	0	0	0	0	1 (0.08%)
Above Ten Authors	0	0	0	0	0	0	0	0	0	0	0
Contribution of	38	50	57	74	96	112	179	188	199	206	1199
Multi Authors	3.17%	4.17%	4.75%	6.17%	8.01%	9.34%	14.93%	15.68%	16.60%	17.18%	

Table-V: City wise affiliation of authors in PMJS 2001 – 2010 (Largest to Smallest).

Table-VI: The geographic affiliation of authors in PMJS 2001 – 2010 (Largest to smallest).

	PMJS 2001 – 2010 (Largest to	Smallest).	in PMJS 2001 – 2010 (Largest to smallest).					
S. No	Table-5: City wise affiliation of authors in PMJS 2001-2010 (Largest to Smallest)	Total Published Articles	S. The geographic affiliation of No. Authors in PMJS 2001-2010 (Largest to Smallest)	Published Articles				
	of authors in PMJS 2001-2010		No. Authors in PMJS 2001-2010 (Largest to Smallest) 1 Iran 2 Turkey 3 Nigeria 4 Saudi Arabia 5 Jordan 6 Bangladesh 7 India 8 United Kingdome 9 Malaysia 10 Iraq 11 UAE 12 Kuwait 13 Palestine 14 Oman 15 Canada 16 Nepal 17 Poland 18 South Korea 19 Thailand 20 Tunisia 21 Ireland 22 South Africa	355 (29.61%) 85 (7.09%) 61 (5.09%) 57 (4.75%) 33 (2.75%) 27 (2.25%) 24 (2.00%) 12 (1.00%) 9 (0.75%) 8 (0.67%) 7 (0.58%) 7 (0.58%) 7 (0.58%) 5 (0.42%) 4 (0.33%) 3 (0.25%) 3 (0.25%) 3 (0.25%) 3 (0.25%) 3 (0.25%) 2 (0.17%)				
20	Hazara	1 (0.08%)	23 USA 24 Afghanistan	2 (0.17%) 1 (0.08%)				
21	Jacobabad	1 (0.08%)	25 Bahrein	1 (0.08%)				
22 23	Khairpur Larkana	1 (0.08%) 1 (0.08%)	26 Cameroon 27 China	1 (0.08%) 1 (0.08%)				
24	Mansehar	1 (0.08%)	28 Greece 29 Russia	1 (0.08%) 1 (0.08%)				
25 26	Sukkur Toba Tek Singh	1 (0.08%) 1 (0.08%) 467 (38.95%)	30 Spain 31 Sudan 32 West Indies	1 (0.08%) 1 (0.08%) 1 (0.08%)				

DISCUSSION & CONCLUSION

This study showed that the regular publication of each issue of Pakistan Journal of Medical Sciences got attention from the national and international research community relate to basic medical, biomedical, medicine & allied medical, surgery & allied surgical and radiological sciences with the average growth of publication maximum 59.8% to minimum 3.5% during the period of 2001 – 2010.

A critical analysis shows that submission from within the country are gite wide spread from all over Pakistan. However, as expected, most of the submissions from within Pakistan came from the city of Karachi followed by Lahore and then Rawalpindi-Islamabad. These are the major cities where research culture has progressed over the years. Similar is the case with other good quality peer reviewed journals published from Pakistan like Journal of Pakistan Medical Association which also has majority of local submissions from Karachi.

As regards submissions from overseas, it is also increasing every year. During the same period, maximum number of papers published from overseas were from Iran, Turkey, Nigeria and Saudi Arabia. However, it looks that in the coming years, submissions from other countries like Turkey and China will also increase manifold. All this gives strength with the result that Pakistan Journal of Medical Sciences has emerged as a leading peer reviewed biomedical journal in the region published from Pakistan attracting manuscripts in all the disciplines of medicine and related health sciences.

REFERENCES

- 1. Smita SP, Vaishali SK. Research productive of faculties in sartmun sub-centre, Latur: A bibliometric study. E-Library Science Research J. 2016, p (1-13). http://www.lsrj.in/ ArchiveArticles.aspx?id=43
- Ibrahim M, Jan SU. Bibliometric analysis of the Journal of Pakistan Medical Association from 2009 to 2013. J Pak Med Assoc. 2015;65(9):978-983.
- Quinn N, Hensey O, McDowell DT. A historical perspective of pediatric journals: A bibliometric analysis. Pediatrics. 2013;132(3):406-412.
- Sethi BB. Periodical Literature Bibliometric Analysis: A case study of four International Journals. Library Philosophy and Practice (e-journal) 2016, p (1352-3). http://digitalcommons. unl.edu/libphilprac/1353
- Merigo JM, Nunez A. Influential journals in health research: a bibliometric study. Globalization and Health 2016, p (1-12). Available from: doi: 10.1186/s12992-016-0186-4
- Chandrakar PP. Indian LIS literature in international journals with specific reference to SSCI database: A bibliometric study. Library Philosophy and Practice e-journal 2011. Available from, http://unllib.unl.edu/LPP/
- Sradkar PA, Daya DP. International Research: Journal of Library & Information Science: Authorship Pattern and Degree of Collaboration in Academic Emergency Medicine. March 2016. (1).
- $Chanda\,A, Chandra\,SS.\,Authorship\,Trends\,and\,Collaborative$ Research in Veterinary Sciences: A Bibliometric Study. Chinese Librarianship: an International Electronic Journal 2012. p 34. Available from: www.iclc.us/cliej/cl34AS.pdf
- Jawaid SA. An introduction of PJMS. Pakistan Journal of Medical Sciences 2016. Available from: http://www.pjms. com.pk/index.php/pjms/about/editorialTeam. Accessed on October 25, 2016.

Authors:

Kingdom of Saudi Arabia.

- Zameer Hussain Baladi, DPA. MLIS. M.Phil Lecturer - Cum - Librarian, King Saud Bin Abdulaziz University for Health Sciences, College of Applied Medical Sciences,
- Loung V. Umedani, MBBS, MPhil, Ph.D., Assistant Professor Basic Medical Sciences, College of Medicine, King Saud bin Abdulaziz University for Health Sciences, Riyadh. Kingdom of Saudi Arabia.